


Magnification and Lighting Solutions for Healthcare, Low Vision, Cosmetology, and Other Applications



Magnification is essential to a large number of applications

Many industrial operations including assembly, inspection and rework, rely on the use of illuminated magnifiers for the proper viewing of a product's components. Low vision customers rely on quality illuminated magnifiers to provide users with accurate color rendering and magnification. Cosmetics and cosmetology applications depend on illuminated magnifiers to withstand the rigors of everyday use in health spas and beauty salons.

The history of Luxo illuminated magnifiers

Luxo's history of lighting for the individual began with the development of the L-1 task light in 1937. The freedom of movement and the ability to place light exactly where it was needed forever changed the way task lights are used.

L-1 was designed by Luxo's founder, the Norwegian industrialist Jac Jacobsen, and is still in production today. The lamp arm is balanced by springs that work on the action and reaction principle of human arm muscles.

Jac Jacobsen soon realized that his spring-balanced arm could carry a variety of different luminaires, including illuminated magnifiers, for numerous purposes.

The decades following saw Luxo's development of a range of illuminated magnifiers for industrial applications, electronics, therapy and cosmetology, low vision and the healthcare sector.

Modern range of arm-based magnifiers

Naturally, Luxo's range of products

has been vastly expanded since those early days. However, the philosophy and knowledge from the development of the L-1 is still maintained in all of Luxo's modern products. Today, Luxo's range of illuminated magnifiers and industrial task lights comprises Luxo pioneered the a wide variety of arm technologies, development of illuminated magnifiers for industrial with internal or external springs. use. This L-1 L magnifier They all have perfect was manufactured in 1955 balance and careful and is still in use today. ergonomics built into them.



Perfect balance, maximum flexibility

Luxo's magnifiers are specially designed to maximize horizontal and vertical movement. They provide significant horizontal reach, and will always stay in the right position without drifting. The arms are balanced by spring systems which ensure smooth and easy positioning – no knobs to tighten, nothing to adjust.

The ability to position the lens and direct the light exactly where it is needed is the hallmark of Luxo's illuminated magnifiers. The flexibility of the lamp head means that it is easy to adjust the magnifier for your personal needs.

Friction-free lamp head movements

It is the combination of arm and head movements that determines the degree of flexibility in a magnifier. Luxo's magnifiers are highly flexible, offering a combination of the three all-important head movements:

- Horizontal side-to-side movement (yaw)
- Up and down movement (tilt)
- Rotation around a horizontal axis (roll)

The flexibility of the self-balancing arm and friction-free joint between the lamp head and arm makes exact positioning easy.



Self-balancing, friction-free arm.



Friction-free joint between the lamp head and





The importance of light quality

At Luxo we know how important light is for the working environment and for the health and well-bring of an individual in a workplace. Good lighting reduces the risk of health problems, increases safety, and enhances productivity.

For this reason, Luxo places great importance on the light quality of our illuminated magnifiers. They are not just magnifiers with light, but powerful luminaires with excellent light output. The quality and exact positioning of the lightsources in relation to the lens allows for virtually shadow-free magnification and excellent color rendering capabilities

LED: Lightsource of the future

Over the past few years, Luxo has designed and manufactured a new generation of luminaires, all featuring LED instead of traditional lightsources. Light Emitting Diodes (LEDs) are semiconductors that emit light when an electric current passes through them. LEDs can be used on their own, or assembled into modules for added power.

Ergonomic. Energy-efficient. Economic.

Luxo's modern LED magnifiers are designed to provide the best possible ergonomics, while saving energy. They use only a fraction of the energy required by luminaires with traditional lightsources.

LEDs have an incredibly long life span. The diodes in Luxo LED magnifiers have a life expectancy of more than 50,000 hours. That equates to 25 years or more with normal use.

LED magnifiers

WAVE® LED

Rectangular lens LED magnifier

No knobs to tighten, nothing to adjust. The WAVE LED has a flexible, self-balancing shade and hands-free neck assembly which allow the lamp head to be secured in any position. The fully-enclosed neck design is ideal for cosmetics, cosmetology and other environments where foreign object debris (FOD) is a concern. An automatic shut-off feature further ensures energy savings. WAVE LED offers shadow-free magnification with light coming from both sides, as well as three-dimensional magnification lighting from the left or right. The 3D-feature is especially welcome when working with circuit boards and similar delicate objects in inspection and rework applications.

Technical details

Lightsource: Two 6W dimmable LED modules. 13W total energy consumed. 4600 lux at 11" focal length. CCT: 4000K. CRI: 80.

Body material and color: Steel arm and die-cast aluminum shade. Fully-enclosed neck design. Colors: light gray and white. Optics: 3.5- (1.88X) or 5-diopter (2.25X), 6.75" x 4.5" rectangular white crown optical-quality glass lens.

Secondary lenses: For additional magnification a secondary 4-, 6- or 10-diopter STAYS lens can be attached to the primary lens.

Arm technology and movement: Heavy-duty internal-spring 45" or 30" parallel, three-pivot K-arm.

Timer and dimming: Step dimming 0-50-100%. 9/4 hour auto shut-off.

Mounting: Edge clamp or weighted base. **UL/cUL listed**



Part numbers	
WAL025968	WAVE LED, 3.5-diopter, 45", edge clamp, light gray
WAL025970	WAVE LED, 3.5-diopter, 30", edge clamp, light gray
WAL026133	WAVE LED, 3.5-diopter, 30", weighted base, light gray
WAL025969	WAVE LED, 5-diopter, 45", edge clamp, light gray
WAL026445	WAVE LED, 5-diopter, 45", edge clamp, white
WAL025971	WAVE LED, 5-diopter, 30", edge clamp, light gray
WAL026135	WAVE LED, 5-diopter, 30", weighted base, light gray

KFM™ LED

Heavy-duty round lens LED magnifier

KFM LED produces double the light output of traditional KFM models. A heavy-duty, all-metal construction with sleek design, adjustable arm and excellent light output make the KFM suitable for a variety of applications. No knobs to tighten, nothing to adjust. A flexible, self-balancing shade and fully-enclosed, hands-free neck design is ideal for environments where foreign object debris (FOD) is a concern. The quality and positioning of the LEDs across two semi-circular modules allow for virtually shadow-free illumination and excellent color rendering.

Technical details

Lightsource: 9W dimmable LED modules. 11W total energy consumed. 3000 lux at 13" focal length. CCT: 4000K. CRI: 80. Body material and color: Steel arm and die-cast aluminum shade. Fully-enclosed neck design. Colors: black, light gray and white.

Optics: 3- (1.75X) or 5-diopter (2.25X), 5" diameter white crown optical-quality glass lens.

Secondary lenses: For additional magnification a secondary 4-, 6- or 10-diopter STAYS lens can be attached to the primary lens.

Arm technology and movement: Heavy-duty internal-spring 45" or 30" parallel, three-pivot K-arm.

Timer and dimming: Infinite dimming 1–100%. 9/4 hour auto shut-off.

Mounting: Edge clamp or weighted base.

UL/cUL listed



Part numbers	
KFL026023	KFM LED, 3-diopter, 45", edge clamp, black
KFL026022	KFM LED, 3-diopter, 45", edge clamp, light gray
KFL026274	KFM LED, 3-diopter, 45", edge clamp, white
KFL026025	KFM LED, 5-diopter, 45", edge clamp, black
KFL026024	KFM LED, 5-diopter, 45", edge clamp, light gray
KFL026026	KFM LED, 5-diopter, 45", edge clamp, white
KFL026028	KFM LED, 3-diopter, 30", edge clamp, light gray
KFL026030	KFM LED, 5-diopter, 30", edge clamp, black
KFL026029	KFM LED, 5-diopter, 30", edge clamp, light gray
KFL026127	KFM LED, 3-diopter, 30", weighted base, light gray
KFL026152	KFM LED, 5-diopter, 30", weighted base, black
KFL026128	KFM LED, 5-diotper, 30", weighted base, light gray

LED magnifiers

Circus LED

Powerful LED magnifier with large glass lens

Circus LED is designed to withstand the rigors of everyday use in cosmetology, industrial, manufacturing and cleanroom applications. Circus LED also has a large lens which permits comfortable viewing for individuals with impaired vision. No knobs to tighten, nothing to adjust. Circus LED has a highly flexible, self-balancing lamp head allowing it to be positioned vertically, horizontally and laterally. The fully enclosed neck and internal spring-balanced arm make the Circus LED ideal for environments where cleanliness and sanitation are sought.

Technical details:

Lightsource: 10W total energy consumed. 1360 lux at 8" focal length. 3830 lux at 11" focal length. CCT: 4000K. CRI: 90. Body material and color: Steel arm with aluminum head. Fully-enclosed neck design. Color: white with black accents.

Optics: 3.5- (1.88X) or 5-diopter (2.25X), 6.5" diameter white crown optical-quality glass lens.

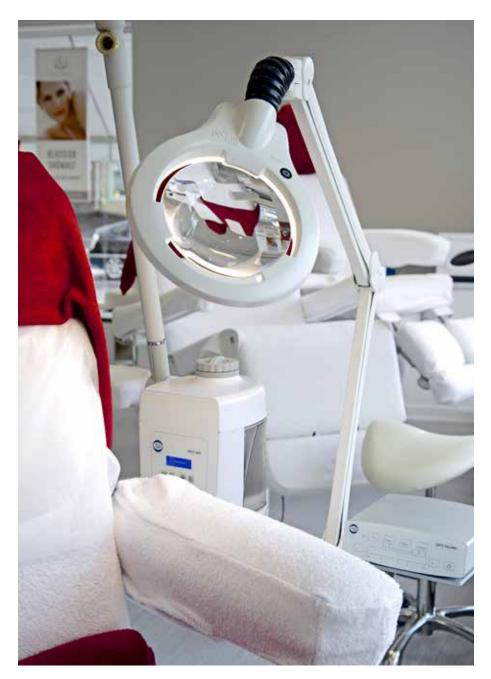
Secondary lenses: For additional magnification a secondary 4-, 6- or 10-diopter STAYS lens can be attached to the primary lens.

Arm technology and movement: Heavyduty internal-spring 45" parallel, three-pivot arm with .75" steel tubing.

Timer and dimming: 10-100% dimming. 9/4 hour auto shut-off.

Mounting: Edge clamp.

UL/cUL listed



Part numbers	
CIL026698	Circus LED, 3.5-diopter, edge clamp, white
CIL026699	Circus LED, 5-diopter, edge clamp, white

LFM LED G2

Lighter-duty round lens LED magnifier

LFM LED G2 is Luxo's most cost effective magnifier with an all-metal construction, LED light sources, and a flexible spring-balanced arm in the Luxo tradition. The arm provides long reach and maximum vertical and horizontal movement, and will always stay in the right position without drifting. Along with its light weight, the flexibility of the joint be-tween lamp head and arm, make exact positioning almost effortless.

Shadow-free Magnification

The 5" diameter glass lens is positioned in the middle of a circle of LED light sources. This is the ideal way of illuminating an object, virtually eliminating shadows. Choose from a 3-diopter lens (LFG028210) or a 5-diopter lens (LFG028211), both with edge clamp. For additional magnification, a secondary STAYS lens of 4-, 6-, or 10-diopters can be attached to the glass lens.

Technical details

Lightsource: 9.W total energy consumed. 1750 lux at 13" focal length. CCT: 4000K.

Bodymaterialandcolor: Steel arm with aluminum head. Shade neck cover in rubber. Colors: light gray and white.

Optics: 3- (1.75X) or 5-diopter (2.25X), 5" diameter lens.

Secondarylenses: For additional magnification a secondary 4-, 6- or 10-diopter STAYS lens can be attached to the primary lens.

Armtechnologyandmovement: Heavy-duty internal-spring 45" parallel, three-pivot K-arm with .5" steel tubing.

Timeranddimming: 9/4 shut off. Step dimming 0-50-100%.

Mounting: Edge clamp. UL/cULlisted



Part numbers			
LFG028206	LFM LED G2, 3-diopter, 45", edge clamp, light gray		
LFG028207	LFM LED G2, 5-diopter, 45", edge clamp, light gray		
LFG028210	LFM LED G2, 3-diopter, 45", edge clamp, white		
LFG028211	LFM LED G2, 5-diopter, 45", edge clamp, white		

Industrial task lighting

LS

Compact fluorescent industrial task light

LS is Luxo's most versatile and best-selling Industrial task light which couples classic styling with superior arm technology. LS is mounted on a spring-balanced arm which provides complete flexibility over the workspace.



Lightsource: 23W compact fluorescent.

Reflector and louver: Inner insulating reflector and venting louvers prevent the shade from becoming too warm. **Shade:** 6.75" diameter, heavy-duty spun aluminum shade. **Arm:** 45" powder-coated external spring-balanced arm.

Colors: Black, chrome and white.

Mounting: Edge clamp or weighted base.

Cord: 6', 3-conductor cord. Ballast: Electronic ballast.

UL/cUL listed

LC

Combination industrial task light

LC is one of the most widely used task lights in the world. With combined circline fluorescent and compact fluorescent lightsources, LC provides the perfect balance of light output and good color rendering.



Lightsource: 22W circline fluorescent and 14W compact

fluorescent

Switch: Compact fluorescent bulb controlled via a switch at the base of the arm. Circline fluorescent bulb controlled via a switch at the top of the shade.

Reflector and louver: Inner insulating reflector and venting louvers

prevent the shade from becoming too warm.

Shade: 9.5" diameter, heavy-duty spun aluminum shade. **Arm:** 45" or 30" powder-coated external spring-balanced arm.

Colors: Black, light gray and white.

Mounting: Edge clamp or weighted base.

Part numbers	
K110660001	LS, 45", edge clamp, black
K110660002	LS, 45", edge clamp, white
K110670001	LS, 45", weighted base, black
K110670002	LS, 45", weighted base, white

Part numbers	
K110620001	LC, 45", edge clamp, black
K110620003	LC, 45", edge clamp, light gray
K110620002	LC, 45", edge clamp, white
K110630001	LC, 30", weighted base, black
K110630002	LC, 30", weighted base, white

Accessories

Luxo illuminated magnifiers are suitable for use in a multitude of applications. Luxo offers a choice of accessories including mounting options and secondary lenses for increased levels of magnification.

(0)	STAYS Lenses Self-Traction Accessory Yield System for use with KFM TM LED, KFM, WAVE [®] LED, LFM LED, IFM, Circus and Circus LED Magnifiers. 2" lens diameter (2.5" diameter including the silicon gasket frame).			
	SPD025980	4-diopter STAYS Lens		
	SPD025979	6-diopter STAYS Lens		
	SPD026119	10-diopter STAYS Lens		
	KFM LED Handles For use with KFM LED magnifiers.			
	SPD026587	KFM LED Handle, light gray		
	SPD026586	KFM LED Handle, white		
	34" Rolling Floor Stand Painted steel pole and cast iron base includes both casters and glides.			
	50036BK	Rolling Floor Stand, black		
	50036LG	Rolling Floor Stand, light gray		
	50036WT	Rolling Floor Stand, white		
	SPA025674	Extra weight for Rolling Floor Stand, white (required for Circus magnifiers)		
TI	A-Edge Mount Bracket For mounting products to horizontal surfaces. Maximum 2.25" opening.			
	60001BK	A Edge Mount Bracket, black		
4	60001LG	A Edge Mount Bracket, light gray		
	C-Surface Mount Bracket For permanent mounting to walls or other vertical surfaces.			
	BRK025141	C Surface Mount Bracket, black		
	BRK025142	C Surface Mount Bracket, light gray		
66	B-Wall Mount For permanent mounting to walls or other vertical surfaces.			
	50003LG	B Wall Mount, light gray		
100	50003WT	B Wall Mount, white		
	Flush/Surface Mount Bushing For flush mount surface installation. 19.3mm outer diameter. Available in chrome.			
	31639	Flush/surface mount bushing, aluminum		
6	FE Base For use with 30" arm magnifiers and industrial task lights.			
	50010BK	FE Base, black		
	50010LG	FE Base, light gray		
	50010WT	FE Base, white		

About magnification

Luxo offers a range of illuminated magnifiers for different applications. Luxo's line of magnifiers includes a selection of lenses (shape and size), materials and glass. Please refer to the product guide to determine which model is best suited for your needs.

Using a Luxo magnifier

Luxo's illuminated magnifiers are working tools. They are designed for precision and comfort. We recommend using both eyes to view an object whenever possible.

In order to achieve maximum magnification without distortion, the user should position the lens a proper distance from the object, and fairly close to the eyes. Do not lean back and away from the lens in order to increase magnification.

Seating and worksurface height should be adjusted for good posture.

Definitions

Diopter

Diopter is an optical term referring to the refractive (light bending) capacity of a lens. Each diopter increases magnification by 25%.

Magnification

The degree to which a viewed object is enlarged. Expressed in percentage or by the symbol X. 100% magnification = 1X magnification. To determine the level of magnification based on diopters used, divide the total diopters by 4 and add 1. eg. 5D/4+1 = 2.25X.

Field-of-view

Field-of-view is the area which is visible as seen through a lens.

Focal length

Focal length is the distance from the center of the lens to the viewed object when in focus. As magnification increases, the focal length decreases.

Working distance

Working distance is the area between the underside of the magnifier and the top of the object being viewed when the object appears in focus.



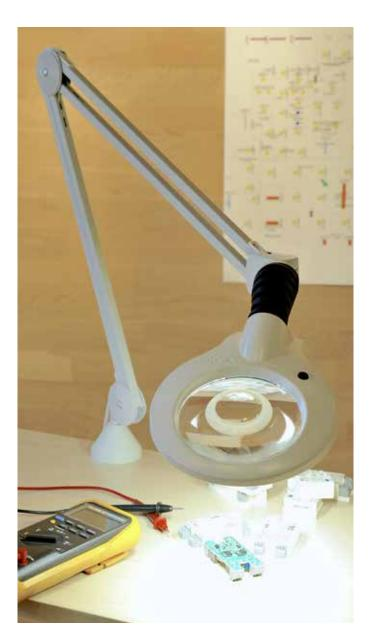
Choice of magnification

The degree of magnification needed varies with the task at hand. With low level magnification an object can be studied while the edge of the object remains in focus. With increased magnification, small details are clearly visible but the blurring at the edge of the object increases.

Magnification table

This table provides a complete overview of the total magnification options available by adding secondary lenses to Luxo's illuminated magnifiers.

Primary lens diopter	Secondary lens diopter	Total magni- fication	Total diopter	Magnifi- cation %	Focal length (in.)		
Wave® LED	Wave® LED, Circus LED						
3.5		1.88X	3.5	188%	11		
3.5	4.0	2.88X	7.5	288%	5		
3.5	6.0	3.38X	9.5	338%	4		
3.5	10.0	4.38X	13.5	438%	3		
5.0		2.25X	5	225%	8		
5.0	4.0	3.25X	9	325%	4.3		
5.0	6.0	3.75X	11	375%	3.5		
5.0	10.0	4.75X	15	475%	2		
KFM™ LED,	KFM						
3.0		1.75X	3	175%	13		
3.0	4.0	2.75X	7	275%	5.5		
3.0	6.0	3.25X	9	325%	4.3		
3.0	10.0	4.25X	13	425%	2.8		
5.0		2.25X	5	225%	8		
5.0	4.0	3.25X	9	325%	4.2		
5.0	6.0	3.75X	11	375%	3.5		
5.0	10.0	4.75X	15	475%	2		



Added magnification with a secondary lens

For additional magnification, a secondary STAYS Lens can be attached to the primary lens. To apply the STAYS Lens, simply moisten the silicon ring around the lens and stick it onto the primary lens. STAYS Lenses are available in 4-, 6- and 10-diopter strengths, increasing magnification by 100%, 150% and 250% respectively.





Luxo

For more than 80 years Luxo has designed arm-based innovative, ergonomic lighting and magnification products. Luxo products improve work efficiency, taking particular care of individual needs.

Luxo products and solutions are developed and tested by our engineers at our own research and testing facilities, and manufactured and certified in accordance with all relevant quality and environmental standards. They are based on the latest technology and expertise – and generations of experience.

UNITRON®

North American Distributor of Luxo Industrial Products 73 Mall Drive Commack, NY 11725 631-543-2000 luxo@unitronusa.com luxo-unitronusa.com

